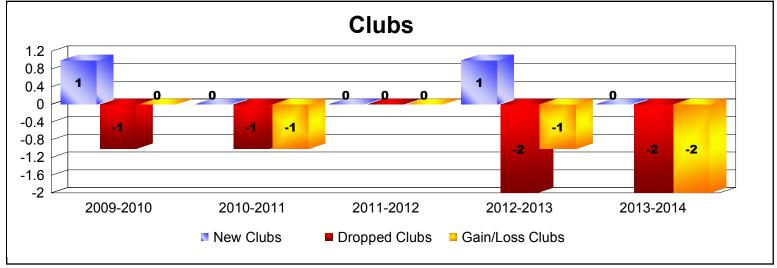
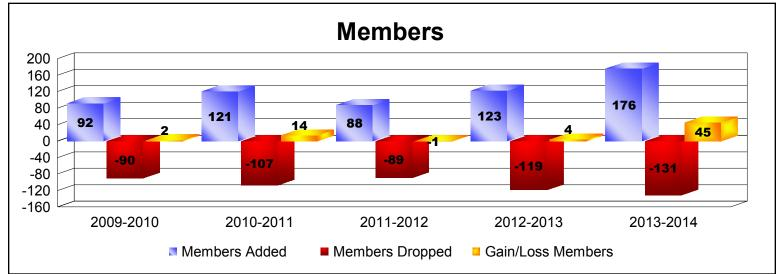
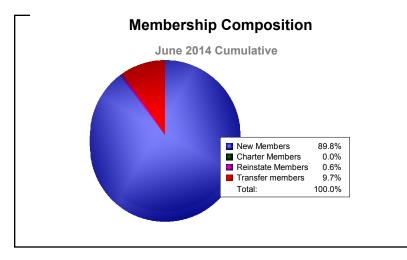
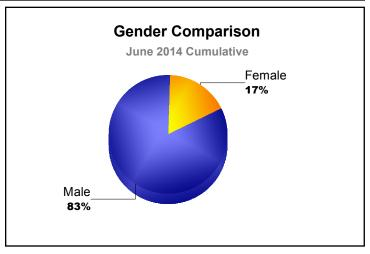
District A 1 As of June 2014 Cumulative

Year	New Clubs	Dropped Clubs	Gain/ Loss Clubs	New Members	Charter Members	Reinstate Members	Transfer Members	Total Member Added	Total Members Dropped	Gain/ Loss Members
2009-2010	1	-1	0	63	22	1	6	92	-90	2
2010-2011	0	-1	-1	99	0	2	20	121	-107	14
2011-2012	0	0	0	80	0	1	7	88	-89	-1
2012-2013	1	-2	-1	83	23	3	14	123	-119	4
2013-2014	0	-2	-2	158	0	1	17	176	-131	45
Average	0	-1	-1	97	9	2	13	120	-107	13









MBR0065 Page 1 of 1 9/2/2014 12:32:31PM